
### Spelling Activity - Week 7

LO: We are learning to spell our year 5 and 6 spellings correctly.



### Across

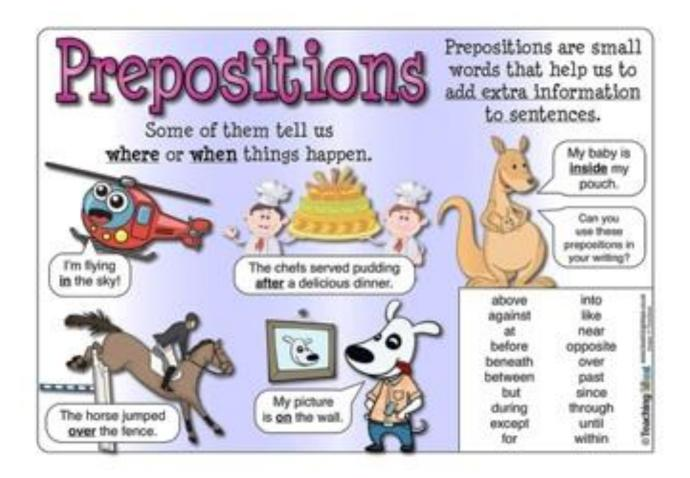
- 2. a is where you pay a little to get a lot
- ioined on to
- 6. ready or likely to attack
- extremely old
- live in
- a mark on the skin caused by a blow
- talk, write, text, email, phone, Skype etc
- to = as stated by
- middle of the road; neither
- particularly good nor bad 16. someone who judges what other people write or do
- 17. not easy
- a place where bodies are buried

### Down

- 1. double 20
- clear to see
- group of people living in the same area
- go with
- tools you need for a job or expedition
- complete something good
   a group you can sort things into
- ready for use
- 15. happen

Bargain, ancient, achieve, critic, occur, bruise, forty, occupy, average, awkward, apparent, aggressive, accompany, equipment, communicate, according, available, cemetery, attached, community, category

# **SPaG Challenge**



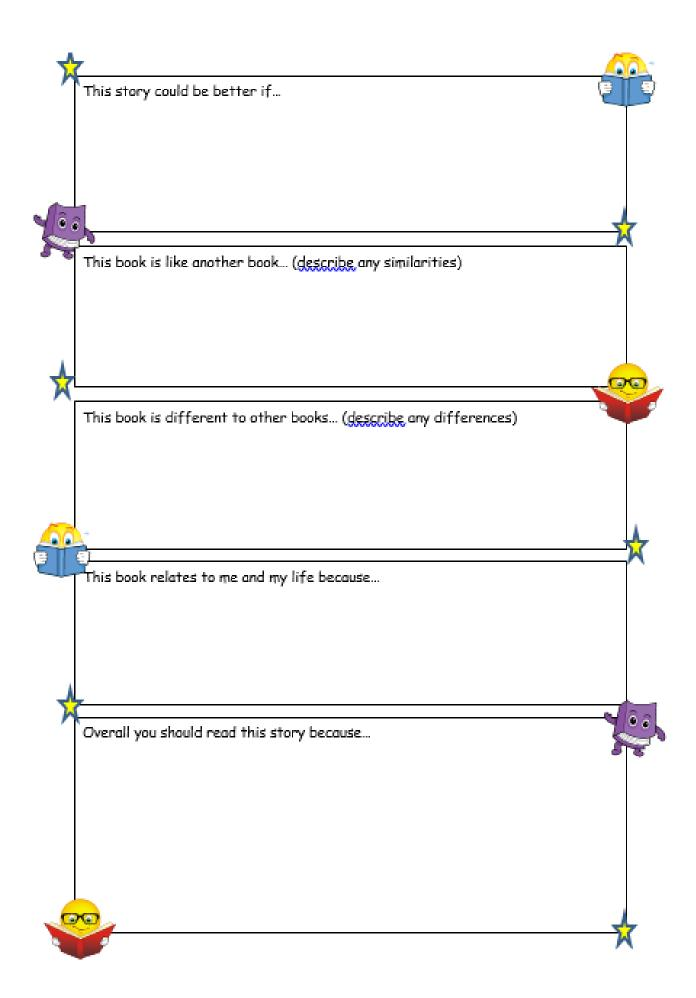
# Find the **preposition** in the sentences below.

- 1. I put the cat on the table.
- 2. I wanted to go out until 8 o'clock.
- 3. She drove near the river.
- 4. We walked through the forest.
- 5. During the storm we hid under the house.
- 6. She swam across the river.
- 7. We played outside the park.
- 8. Under the bed, the lazy cat was having a snooze.

# Year 5

# Reading Activity - Week 7

		Revie	$\mathbb{W}$	<b>B</b>
Title:				
Author:				
[llustrator:				
(Circle) Fic	ction	Non- F	iction	
Senre:				
My rating (colour in	n how many s	ars you would give	it):	
$\sim$	~ ☆ ₹	7 \$ \$		
Describe the charact	ters and their t	raits:		
The Setting:		The Atmospher	re and Mood:	_
The Setting:		The Atmospher	re and Mood:	
The Setting:		The Atmospher	re and Mood:	_
The Setting:  Literary Effects (allit		The Atmospher		
Literary Effects (allit				
Literary Effects (allit				
Literary Effects (allit				
Literary Effects (allit				
Literary Effects (allit	n, anomatopoeia):			



#### Year 5

### Writing Activity - Week 7

Learning Objective:

We are learning to plan and write for a purpose.

## **Dear Future Me**

For your writing learning this week, can you write a letter to yourself a year in the future? This time next year, you will be finishing Year 6 and looking forward to going to secondary school. What do you want to achieve in Year 6? What about achievements outside of school? What do you want to do over the summer holidays? What questions would you ask your future self?



Write yourself a letter, you can choose to send it in to us, or you can hide it somewhere in your house or room, maybe inside a book or in a drawer! Then, at the end of Year 6, you can open up your letter and remind yourself of your thoughts and dreams a year ago.

You could even make it into a time capsule, placing pictures or important things with your letter to find next year!



Don't have an envelope? Make an envelope following the instructions below, you will need to cut a piece of paper into a square before you start!

