https://radioblogging.net/

This is a live daily radio broadcast that teaches literacy. It's interactive so that children can write whilst listening to the show.

Each day there are spelling, grammar and vocabulary games, followed by creative writing and the opportunity to respond to a guest author's reading. Each show features either a poet or author of the day.

https://www.pobble365.com/

This site has a new picture every day and various different writing activities to have a go at.

Writing Activities Year 4

https://www.bbc.co.uk/bitesize/t ags/zhgppg8/year-4-and-p5lessons

The BBC bitesize website has daily lessons for all different subjects.

This is the link to the English lessons. There is a lot of helpful information to read through, then videos and different activities to try. You could start doing the daily lessons, or look back over some of the previous lessons and choose one you find interesting.

https://www.talk4writing.com/ho me-school-units/

This website has lots of writing booklets with a range of interesting activities to complete.

There is a lot of structure and prompts in the booklets and they have engaging topics. You would be able to do the Year 4, 5 and 6 booklets.

Planning Checklist

Year 4 teachers say:

Sort your ideas into groups of similar ideas.

These will make up your paragraphs.

Jor down all the vou have.

This can be done on paper.

Paper.

Make a formal plan.

Make a formal plan.

Take your sorted ideas

Take your sorted ideas

and fir them on a tree

and fir them on a tree

order them

order them

Have you developed your ideas?

Add key vocabulary choices and as much detail as possible

Do you think your plan

If yes than get started,
as many other ideas as

Writing Checklist

Year 4 teachers say:

Use capital letters at the start of a sentence and for proper nouns

Follow your planning

Expand on your ideas

Think about
where you can
add detail

Use full stops at the end of your sentence.

Make interesting vocabulary choices

Use expanded noun phrases

Use commas, brackets, semi colons and dashes to indicate parenthesis

Read it out loud to make sure it makes sense.

Use fronted adverbials and fronted adverbial phrases

Editing Checklist

Year 4 teachers say:

Read your work aloud to yourself.

Does it make sense?

Use the year 3 and 4 spelling list to check your accuracy.

Have you spelt any of those words incorrectly?

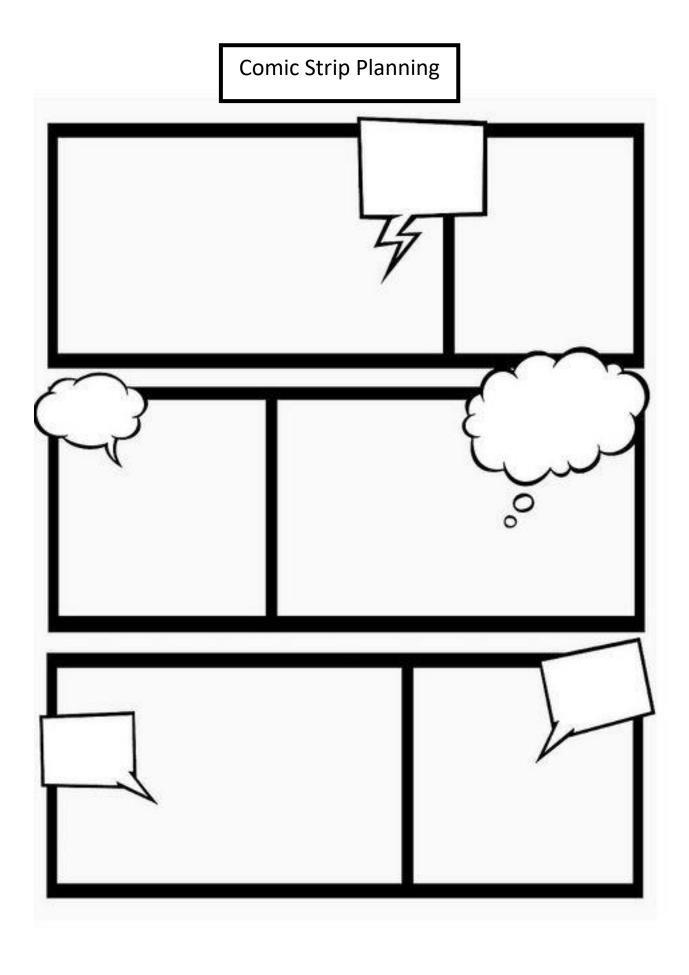
Can you add more detail anywhere?

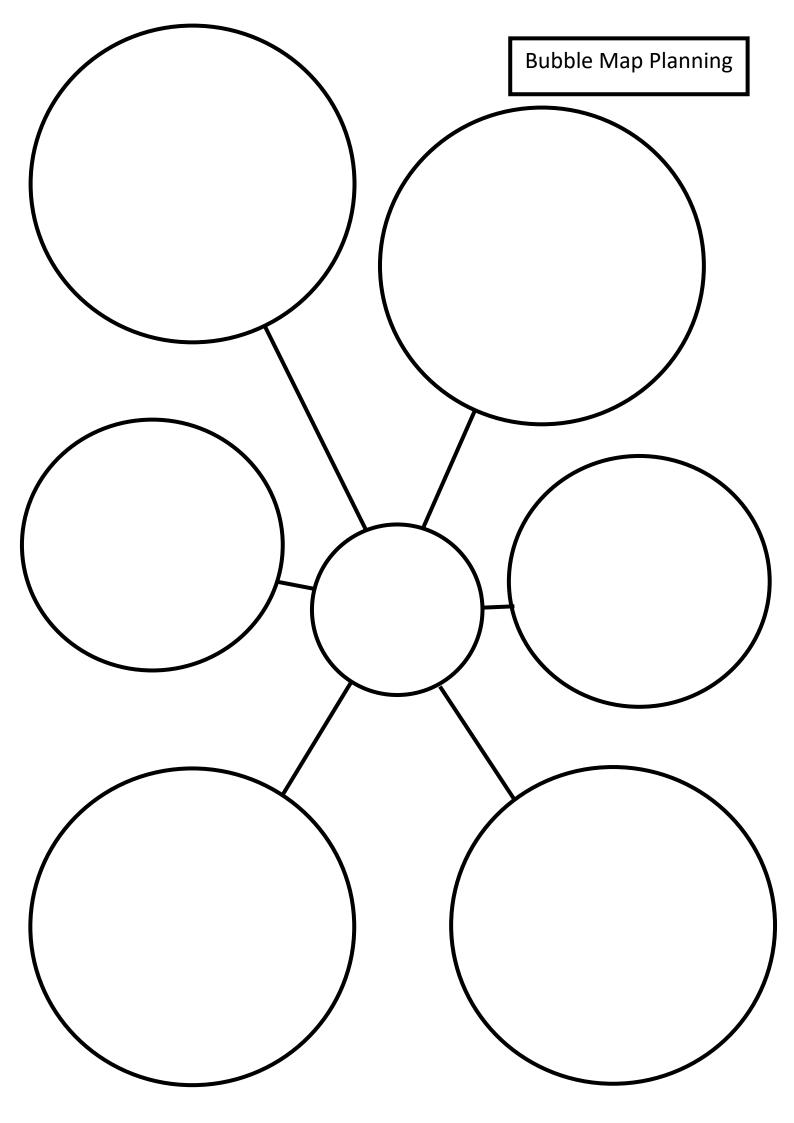
Check for accurate use of capital letters, full stops and commas

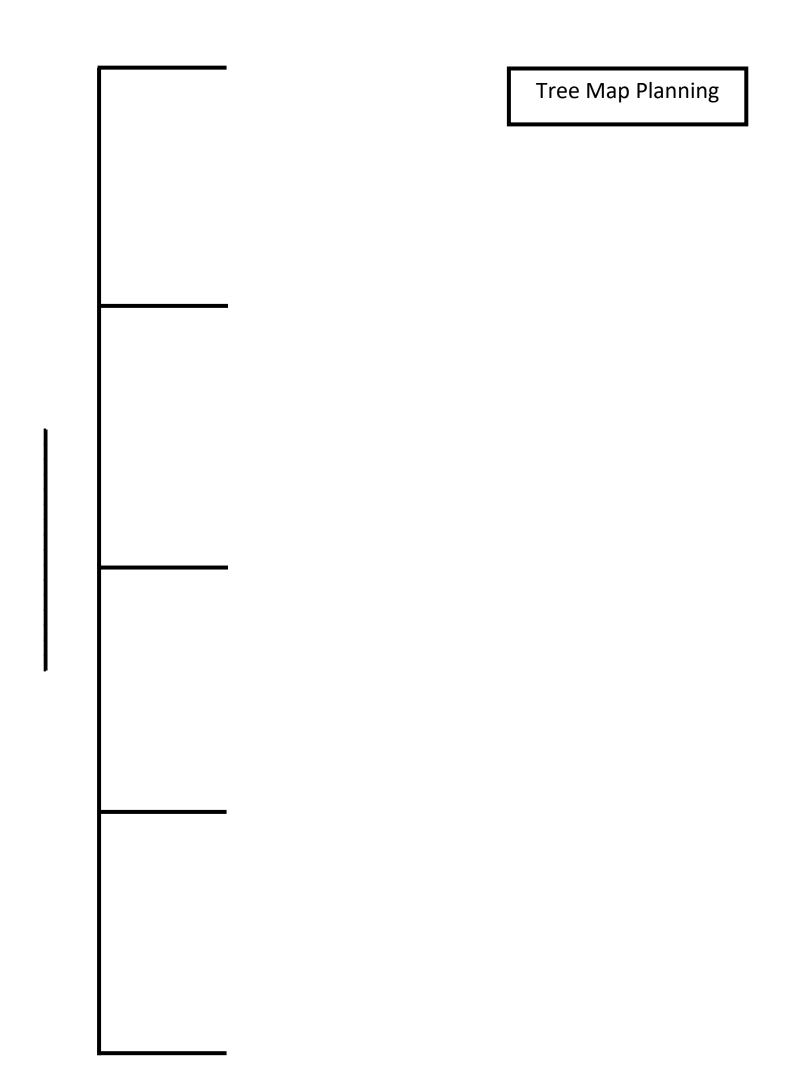
Have you used a range of punctuation such as!?() and;

Ask someone else to read your writing to you.

Does it still make sense?







Year 3 and 4 Statutory Spellings

strange	strength	asoddns	surprise	therefore	though	although	thought	through	various	weight	woman	women			
possible	potatoes	pressure	probably	promise	purpose	quarter	question	recent	regular	reign	remember	sentence	separate	special	straight
minute	natural	naughty	notice	occasion	occasionally	often	opposite	ordinary	particular	peculiar	perhaps	popular	position	ssassod	possession
heard	heart	height	history	imagine	increase	important	interest	island	knowledge	learn	length	library	material	medicine	mention
eighth	enough	exercise	experience	experiment	extreme	famons	favourite	February	forward	forwards	fruit	grammar	group	guard	guide
caught	centre	century	certain	circle	complete	consider	continue	decide	describe	different	difficult	disappear	early	earth	eight
accident	accidentally	actual	actually	address	answer	appear	arrive	believe	bicycle	breath	breathe	pnild	fsnq	business	calendar